

RAINWATER HARVESTING IN THE U.S. VIRGIN ISLANDS

By: Henry H. Smith University of the Virgin Islands

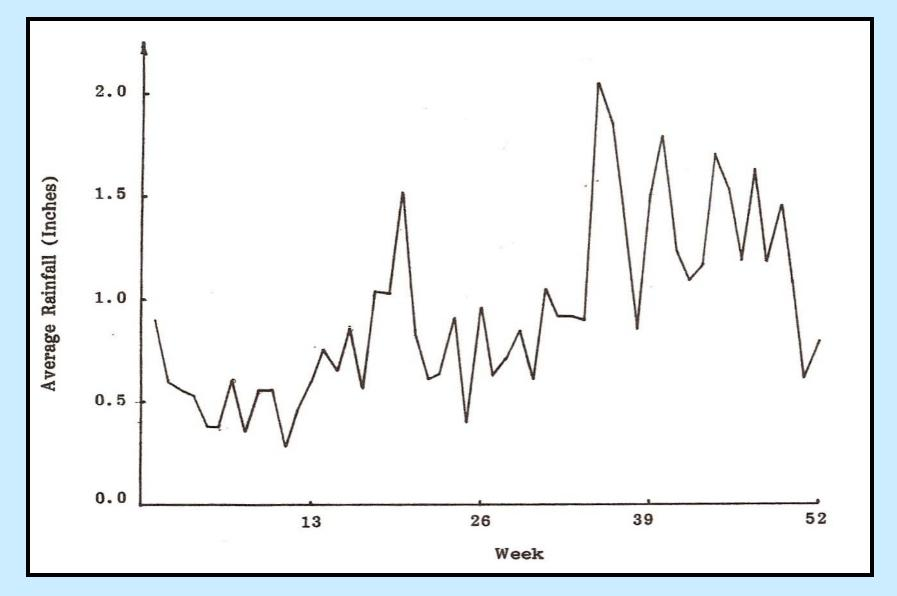


GENERAL BACKGROUND

Month	Mean Monthly Rainfall (Inches)		
	Cayman Is.	St. Croix	Koror
January	1,49	2.63	10.91
February	0,96	1.89	7.95
March	0.69	2.07	8.39
April	1.90	2.99	10,15
May	7.48	4.72	13.23
June	5.07	2.88	14.76
July	3.93	3.23	16.35
August	6.50	5.02	15.37
September	8.28	6.10	13,12
October	9.08	6.05	13.84
November	4.19	5,89	11.04
December	2.85	4.42	13.06
Annual Mean	52.42	47.89	148.17
Monthly Mean	4.37	3.99	12.35
Standard Deviation	2.93	1.56	2.67
Coefficient of Variation	0.67	0.40	0.20

Monthly Rainfall Averages in St. Croix, Cayman Islands and Belau


Henry H. Smith



Weekly Rainfall Averages at Sprat Hole

Henry H. Smith

CWWA 2009 Conference and Exhibition



CWWA 2009 Conference and Exhibition



CWWA 2009 Conference and Exhibition



SURFACE WATER







CWWA 2009 Conference and Exhibition




CWWA 2009 Conference and Exhibition



GROUND WATER



CWWA 2009 Conference and Exhibition



CWWA 2009 Conference and Exhibition



CWWA 2009 Conference and Exhibition



CWWA 2009 Conference and Exhibition



RAINWATER HARVESTING



CWWA 2009 Conference and Exhibition



CWWA 2009 Conference and Exhibition



CWWA 2009 Conference and Exhibition



CWWA 2009 Conference and Exhibition




CWWA 2009 Conference and Exhibition




CWWA 2009 Conference and Exhibition




CWWA 2009 Conference and Exhibition






CWWA 2009 Conference and Exhibition



CWWA 2009 Conference and Exhibition




CWWA 2009 Conference and Exhibition



CWWA 2009 Conference and Exhibition



CWWA 2009 Conference and Exhibition





CWWA 2009 Conference and Exhibition




CWWA 2009 Conference and Exhibition



CWWA 2009 Conference and Exhibition



CWWA 2009 Conference and Exhibition



CWWA 2009 Conference and Exhibition




SEA WATER



CWWA 2009 Conference and Exhibition



CWWA 2009 Conference and Exhibition



CWWA 2009 Conference and Exhibition



DESALINATION



CWWA 2009 Conference and Exhibition



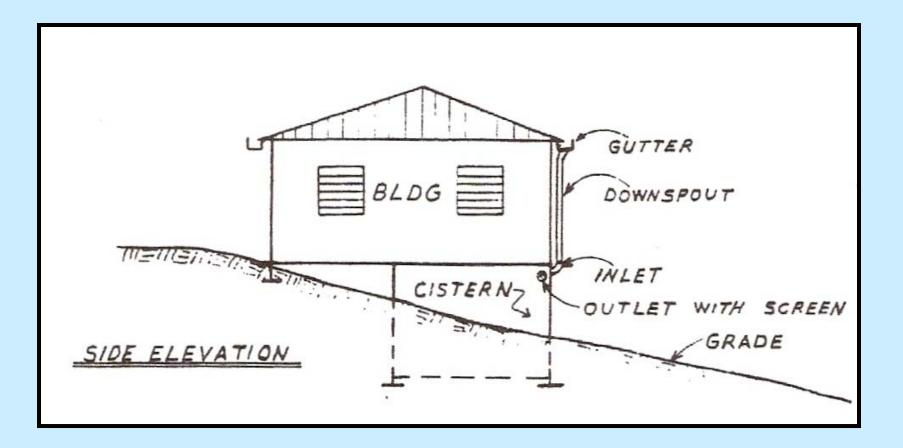
CWWA 2009 Conference and Exhibition



CWWA 2009 Conference and Exhibition



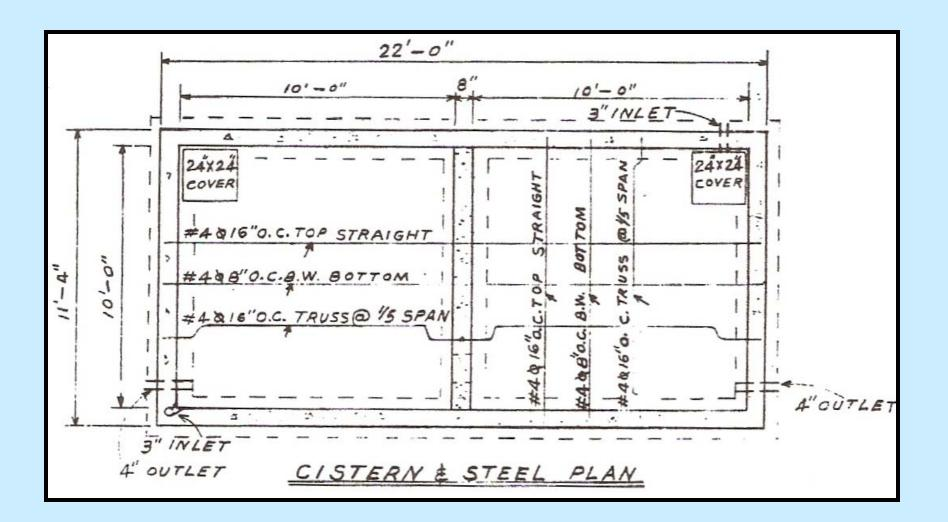
CWWA 2009 Conference and Exhibition



Typical Cistern in USVI

Henry H. Smith

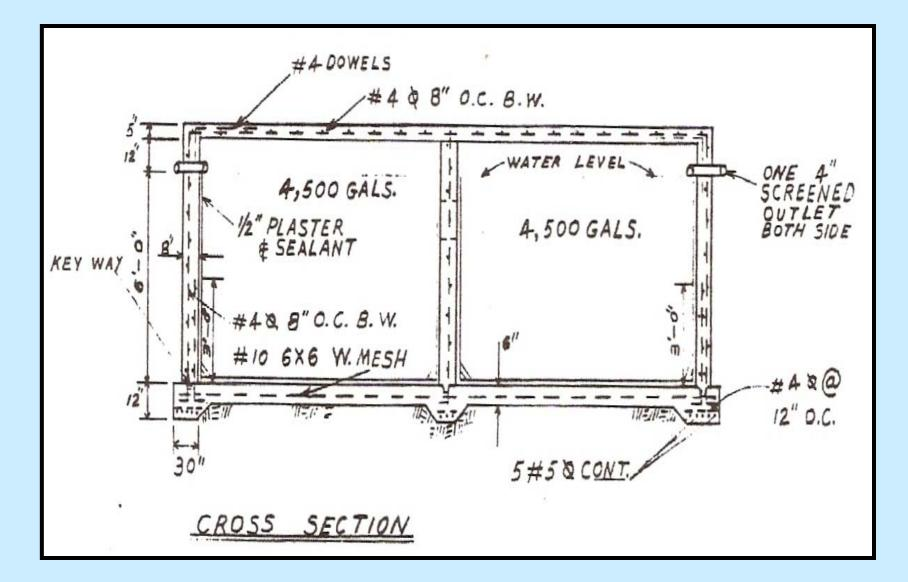
CWWA 2009 Conference and Exhibition



Typical Cistern in USVI

Henry H. Smith

CWWA 2009 Conference and Exhibition



Typical Cistern in USVI

Henry H. Smith

CWWA 2009 Conference and Exhibition



CWWA 2009 Conference and Exhibition




CWWA 2009 Conference and Exhibition



RAINWATER – QUALITY CONSIDERATIONS





CWWA 2009 Conference and Exhibition



CWWA 2009 Conference and Exhibition




CWWA 2009 Conference and Exhibition



CWWA 2009 Conference and Exhibition



CWWA 2009 Conference and Exhibition







CWWA 2009 Conference and Exhibition





CWWA 2009 Conference and Exhibition



CWWA 2009 Conference and Exhibition



CWWA 2009 Conference and Exhibition



CWWA 2009 Conference and Exhibition



CWWA 2009 Conference and Exhibition



CWWA 2009 Conference and Exhibition

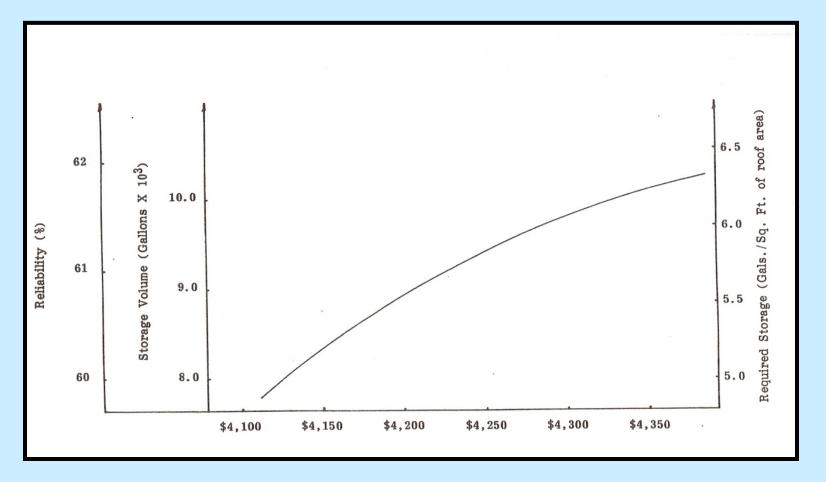
CONSIDERATIONS

RAINWATER – QUANTITY

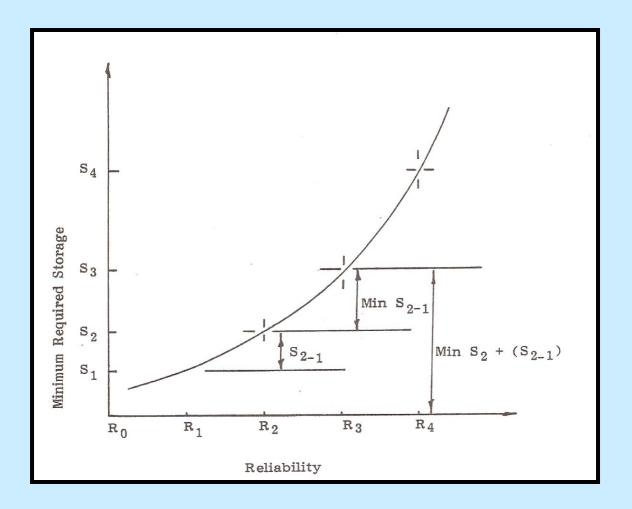




CWWA 2009 Conference and Exhibition



Materials Costs for Construction



Computation of Minimum Feasible Required Storage

Henry H. Smith

CWWA 2009 Conference and Exhibition

	a kayar ya walayin da ta ta ta ta ta		
Annual. Mean	52.42	47,89	148.17
Monthly Mean	4,37	3,99	12.35
Standard Deviation	2.93	1.56	2.67
· Coefficient of Variation	0.67	0.40	0.20

Monthly Rainfall in Cayman Islands, St. Croix and Belau

Henry H. Smith

CWWA 2009 Conference and Exhibition

Reli- ability (%)	2000 Gal./Mth. Demand		3000 Gal./Mth. Demand		4000 Gal./Mth. Demand		
	Cayman Is.	St. Croix	Cayman Is.	St. Croix	Cayman Is.	St. Croix	
50					0,5	2.0	
55				0.5	1.5	4.0	
60			1.0	1.0	2.5	7.0	
65	0.5		2.0	1.5	3.5	10.0	
70	1.0		3.0	2.0	4.5	Ъ	
75	1.0	0.5	4.0	2.5	5.5	ь	
80	1.5	1.0	5.0	3.0	7.0	ь	
85	2.0	1.0	6.0	4.0	10.0	ь	
90	3.0	1.5	7.0	5.0	18.0	Ъ	
95	4.0	2.0	8.0	Ъ	Ъ	b	

Required Storage for Various Monthly Demands in the Cayman Islands and St. Croix

Henry H. Smith

CWWA 2009 Conference and Exhibition


Harold's Cistern Water Gauges

Do you know how much water is in your cistern?

For Retailers: Call 776-111

Henry H. Smith

CWWA 2009 Conference and Exhibition





CWWA 2009 Conference and Exhibition

Thank you!